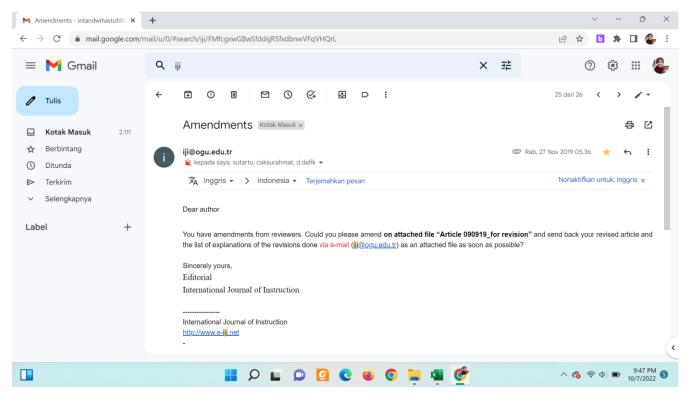
THE EFFECT OF GUIDED INQUIRY LEARNING IN IMPROVING METACOGNITIVE SKILL OF ELEMENTARY SCHOOL STUDENTS



International Journal of Instruction



Mr. /Mrs.

It is to acknowledge you that the Executive Committee of *International Journal of Instruction* has decided that the article mentioned below would be reviewed by you. Thank you very much for your contributions.

Asım ARI Editor in Chief Name of the article: Analysis of the Effect of Guided Inquiry Learning in Improving Metacognitive Ability of Elementary School Students in Fractional Materials

After reviewing the attached article, please read each item carefully and select the response that best reflects your opinion. To register your response, please **mark** or **type in** the appropriate block.

	Yes	Partially	No
Do you think the title is appropriate?			
Does the abstract summarize the article clearly and effectively?	\boxtimes		
Are the objectives set clearly?	\boxtimes		
Is the issue stated clearly?	\boxtimes		
Is the literature review adequate?	\boxtimes		
Is the design of the research appropriate, and the exemplary, if any, suitable?			\boxtimes
Is the methodology consistent with the practice?			\boxtimes
Are the findings expressed clearly?			\boxtimes
Is the presentation of the findings adequate and consistent?			
Are the tables, if any, arranged well?	\boxtimes		
Are the conclusions and generalizations based on the findings?		\boxtimes	
Are the suggestions meaningful, valid, and based on the findings?			
Are the references adequate?	\square		
Is the language clear and understandable?			
Is cohesion achieved throughout the article?	\square		
Is the work contributing to the field?	\boxtimes		

Evaluation:

The article can be published as it is.

 \boxtimes The article can be published after some revision.

The article must undergo a major revision before it can be resubmitted to the journal.

The article cannot be published.

Would you like to see the revised article if you have suggested any revisions? \square Yes \square No

Please write your report either on this paper or on a spare paper.

Section of the Manuscript	Comments and Notes
Title- Abstract- Summary	
Introduction and Literature Review	
Research Methods	
Research Findings	

Discussion	
Conclusion and Suggestions	
References and Citation	
Language	
Other issues	It is still unclear what is the instrument used to assess students metacognitive ability to get metacognitive ability score for 55 students in research sample. It needs some more explanations in research methodology, for examples: what aspects of metacognitive ability assessed, how to give score to those aspects, what kinds of instruments used, etc.
	The researchers just say that they used rubric developed by Corebima (200(9). But in my opinion, it is not sufficient.
	In page 5, the researchers say that "fractional material mathematics problem solving tests were used to collect students' metacognitive ability". In my opinion, fractional mathematics problem solving test is a test to assess students achievement in fractional material, it is not a test to assess metacognitive ability.



Mr. /Mrs.

It is to acknowledge you that the Executive Committee of *International Journal of Instruction* has decided that the article mentioned below would be reviewed by you. Thank you very much for your contributions.

Asım ARI Editor in Chief Name of the article: Analysis of the Effect of Guided Inquiry Learning in Improving Metacognitive Ability of Elementary School Students in Fractional Materials

After reviewing the attached article, please read each item carefully and select the response that best reflects your opinion. To register your response, please **mark** or **type in** the appropriate block.

	Yes	Partially	No
Do you think the title is appropriate?		\boxtimes	
Does the abstract summarize the article clearly and effectively?		\boxtimes	
Are the objectives set clearly?		\boxtimes	
Is the issue stated clearly?	\boxtimes		
Is the literature review adequate?	\boxtimes		
Is the design of the research appropriate, and the exemplary, if any, suitable?			
Is the methodology consistent with the practice?			
Are the findings expressed clearly?			
Is the presentation of the findings adequate and consistent?		\boxtimes	
Are the tables, if any, arranged well?		\boxtimes	
Are the conclusions and generalizations based on the findings?		\boxtimes	
Are the suggestions meaningful, valid, and based on the findings?		\boxtimes	
Are the references adequate?			
Is the language clear and understandable?			
Is cohesion achieved throughout the article?			
Is the work contributing to the field?		\boxtimes	

Evaluation:

The article can be published as it is.

The article can be published after some revision.

The article must undergo a major revision before it can be resubmitted to the journal.

The article cannot be published.

Would you like to see the revised article if you have suggested any revisions? \square Yes \square No

Please write your report either on this paper or on a spare paper.

Section of the Manuscript	Comments and Notes
Title- Abstract- Summary	
Introduction and Literature Review	
Research Methods	
Research Findings	

Discussion	
Conclusion and	
Suggestions	
References and	
Citation	
Language	
Other issues	It seems that the dependent variable in quantitative research is not a metacognitive ability, but the achievement in fraction problem solving. Additionally, it seems that the data analyzed posted in Table 2 until Table 5 are not data about metacognitive ability, but data about achievement in fraction problem solving. So, the title of the research and its explanation are misleading.
	I suggest to the researchers to differentiate clearly the method and result of the research into two parts, as follows.
	Firstly, the researchers give the detail explanation about their quantitative research and its results where the dependent variable is achievement in fraction problem solving, so that the conclusion is "guided inquiry learning improve achievement in fraction problem solving". Secondly, the researchers talk about their qualitative research in which the researchers interviewed just two students in experimental class and then give a conclusion from this. From the review result, I think the researchers do not have the right to say about comparison between guided inquiry learning and conventional learning in improving metacognitive ability, since the researchers do not interview student in control class at all.



Mr. /Mrs.

It is to acknowledge you that the Executive Committee of *International Journal of Instruction* has decided that the article mentioned below would be reviewed by you. Thank you very much for your contributions.

Asım ARI Editor in Chief Name of the article: Analysis of the Effect of Guided Inquiry Learning in Improving Metacognitive Ability of Elementary School Students in Fractional Materials

After reviewing the attached article, please read each item carefully and select the response that best reflects your opinion. To register your response, please **mark** or **type in** the appropriate block.

	Yes	Partially	No
Do you think the title is appropriate?			
Does the abstract summarize the article clearly and effectively?	\boxtimes		
Are the objectives set clearly?			\boxtimes
Is the issue stated clearly?		\boxtimes	
Is the literature review adequate?			\boxtimes
Is the design of the research appropriate, and the exemplary, if any, suitable?	\boxtimes		
Is the methodology consistent with the practice?	\boxtimes		
Are the findings expressed clearly?			
Is the presentation of the findings adequate and consistent?			
Are the tables, if any, arranged well?	\boxtimes		
Are the conclusions and generalizations based on the findings?	\boxtimes		
Are the suggestions meaningful, valid, and based on the findings?			\boxtimes
Are the references adequate?		\boxtimes	
Is the language clear and understandable?	\boxtimes		
Is cohesion achieved throughout the article?	\boxtimes		
Is the work contributing to the field?	\boxtimes		

Evaluation:

The article can be published as it is.

 \boxtimes The article can be published after some revision.

The article must undergo a major revision before it can be resubmitted to the journal.

The article cannot be published.

Would you like to see the revised article if you have suggested any revisions? \square Yes \square No

Please write your report either on this paper or on a spare paper.

Section of the Manuscript	Comments and Notes
Title- Abstract-	Title is too long, it should be shortened. max 14 words please
Summary	
Introduction and	
Literature Review	
Research Methods	
Research Findings	

Discussion	
Conclusion and Suggestions	
References and Citation	
Language	
Other issues	

The following changes have been made on the Manuscript "The Effect of Guided Inquiry Learning in Improving Metacognitive Ability of Elementary School Students" in accordance with reviewers' comments

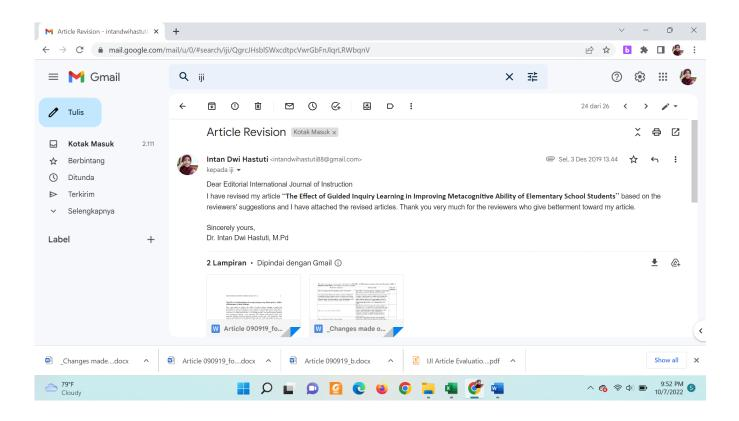
Reviewer's comments	Changes made	Page (see highlights)
Title is too long, it should be shortened. max 14 words please	The Effect of Guided Inquiry Learning in Improving Metacognitive Ability of Elementary School Students	1
give citation about "The last few decades, a bunch of studies have investigated the effect of guided inquiry on higher-order thinking skills including metacognition; however, investigation on the effect of guided inquiry on the metacognitive ability of elementary school students is still limited and needs to be further researched"	The last few decades, a bunch of studies have investigated the effect of guided inquiry on higher-order thinking skills including metacognition; however, investigation on the effect of guided inquiry on the metacognitive ability of elementary school students is still limited and needs to be further researched (Suastra, 2017; Margunayasa, et al, 2018).	3
add some reason why you choose fraction	Based on the results of previous observations, students experience a lot of concept errors in fraction material. The purpose of this research is investigate the effect of guided inquiry on the metacognitive skills of elementary school students. The expectation was that guided inquiry supported would provide significant improvement of student's metacognitive abilities and fraction concept understanding	3
add research objective below, before method	In this study, the researchers tried to analyze different metacognitive ability between elementary school students who learned through the guided inquiry learning model and those who learned through conventional learning model	3
Population	Population And Sample	3
It seems that the dependent variable in quantitative research is not a metacognitive ability, but the achievement in fraction problem solving. Additionally, it seems that the data analyzed posted in Table 2 until Table 5 are not data about metacognitive ability, but data about achievement in fraction problem solving. So, the title of the research and its explanation are misleading (reviewer's comment)	This assessment refers to the assessment rubric to measure the metacognitive skills developed by Corebima (2009).	6

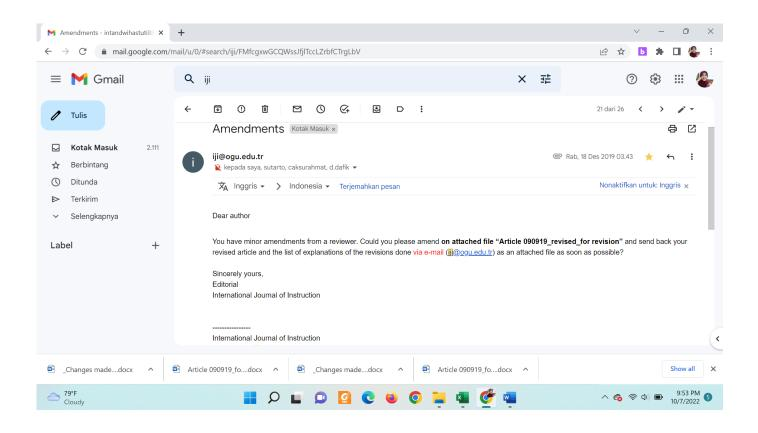
add some suggestion about this research	Teaching and learning process which are designed by the teacher refer to three stages of children development from Bruner. They are 1. Concrete 2. Iconic and 3. Abstract. Therefore, in the first stage, the teacher needs to facilitate the students by giving teaching media in order to make the students able to learn by playing through objects directly. In the second stage, which is iconic, the teacher needs to point the students in order to be able to learn by visualization. In the last stage which is symbolic, the students are able to write the words in the form of symbol and mathematics sentence	
---	--	--

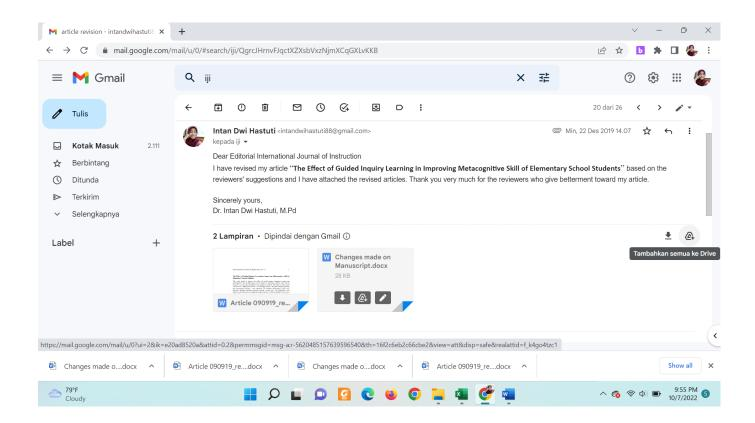
The following changes have been made on the Manuscript **"The Effect of Guided Inquiry Learning in Improving Metacognitive Skill of Elementary School Students"** in accordance with reviewers' comments

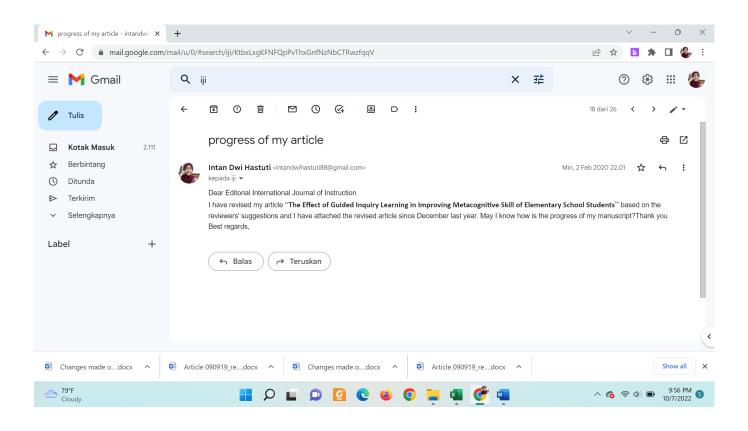
Reviewer's comments	Changes made	Page (see highlights)
It is still unclear what is the instrument used to assess students metacognitive ability to get metacognitive ability score for 55 students in research sample. It needs some more explanations in research methodology, for examples: what aspects of metacognitive ability assessed, how to give score to those aspects, what kinds of instruments used, etc.	Comment addressed: At the instrument section the authors add the type of instrument used is a fraction problem. The fraction problem consisted of questions that integrated to metacognitive skills indicators such as planning, monitoring, and evaluation (Krathwohl, 2002). Indicators and description of metacognitive skills can be seen in Table 2. Metacognitive skills rubric consisted of seven scale (0-7) which includes: (1) the answer in his own words, (2) the order of a coherent answer, (3) the grammar or language, (4) the reason (analysis/evaluation, creation), and (5) answer (right/less/not really/blank) (Corebima, 2009).	Refer to "instrumen section" and Table 2 on page 5.
In page 5, the researchers say that "fractional material mathematics problem solving tests were used to collect students' metacognitive ability". In my opinion, fractional mathematics problem solving test is a test to assess students achievement in fractional material, it is not a test to assess metacognitive ability.	Comment addressed: The findings section has been revised again to make it more relevant to the research problem. The authors analysis again the results of student work and interview based on metacognitive skills indicators (plan, monitoring, and evaluation). The percentage of students who perform the three metacognitive skills indicators during the post-test can be concluded in the Figure 2. To be more specific, Figure 3 shows the percentage of students who perform the metacognitive skills based on the description of each indicator such as setting goal (P1), enabling relevant sources (P2), choosing the right strategy (P3), determine the level of understanding of a person (E1), how to	Refer to "the finding section" page 6-9.

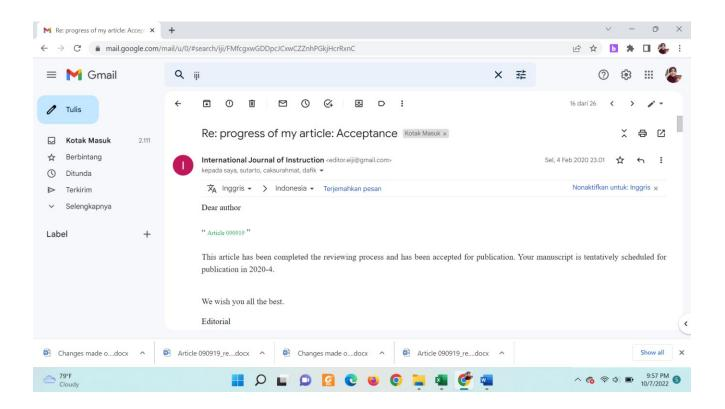
choose the right strategy (E2), checking one's progress (M1), and choose the appropriate improvement strategies when the chosen strategy does not work (M2).	
"Interview S1 and S2 Section" shows that a qualitative analysis was carried out to describe the students' metacognitive skills in solving problems. The process of students in doing metacognitive always starts from the plan continued evaluation and monitoring or can also start from the plan continued monitoring and then evaluation	See "Interview S1 And S2 Section" page 9-11

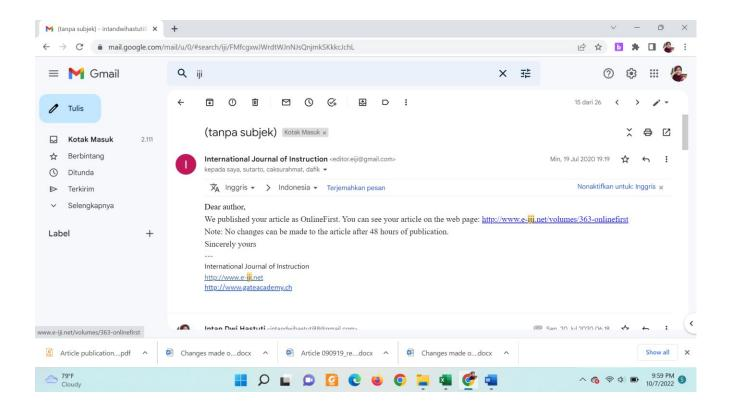


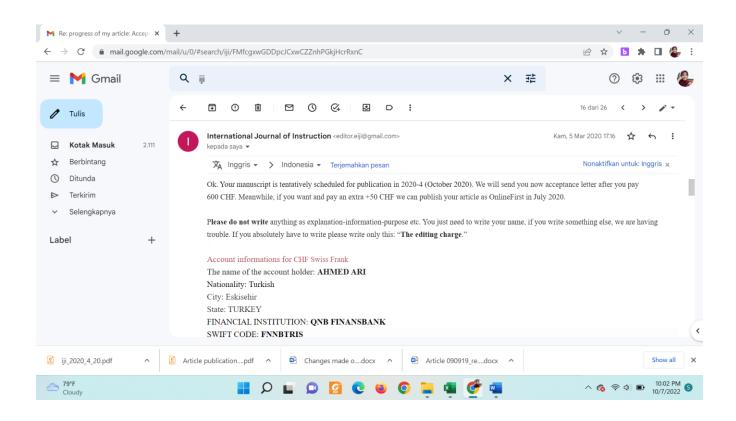












The Effect of Guided Inquiry Learning in Improving Metacognitive Skill of Elementary School Students

This study aimed to analyse the effect of guided inquiry learning in improving metacognitive skill of elementary school students in fractional materials. This type of research was a mixed of quantitative and qualitative methods. The subjects of this study consisted of 55 fifth grade students. Two learning models – the guided inquiry learning and conventional learning – were compared. The students' metacognitive skills were measured through fractional material problem solving tests. The quantitative data analysis used descriptive and inferential statistical tests, while the qualitative data were collected through unstructured interviews. Based on the data analysis, it was found that the sig (2-tailed) t-test from the independent post-test t-test was 0.00 (p = <0.05), indicating that there was significant difference. This shows that the students' metacognitive skill of the two classes were different in solving fraction problems after the application of guided inquiry. Thus, it can be concluded that there is a significant influence on the application of guided inquiry learning in improving students' metacognitive skill in solving fraction problems.

Keywords: guided inquiry, metacognitive skill, elementary school, fraction.

INTRODUCTION

Metacognitive skill is an indicator that is emphasized in the achievement of learning objectives. The involvement of metacognitive skill becomes an important component in learning activities because it can encourage higher-order thinking skills (Kuzle, 2013; Biryukov, 2014; Wismath, Orr, & Good, 2014). Metacognition is defined as a part of higher-level thinking skills that includes understanding, analysis, and control of cognitive processes (Dorr & Perels, 2019; Flavell, Miller, & Miller 2002). Metacognition can also be defined as the ability to think about what has been thought which includes three activities such as awareness, regulation, and evaluation (Hastuti, Nusantara, Subanji, & Susanto, 2016).

Based on the result of a study, it was revealed that metacognitive abilities develop along with age and uniquely this development occurs continuously (van der Stel & Veenman, 2014). Therefore, it is feasible to analyze how to develop children's metacognitive skill as a key aspect of independent learning at an early stage (Winne & Hadwin, 2008). Moreover, Tarrant and Holt (2017) explain how to develop a metacognitive approach to elementary school students. According to them, students will have better metacognitive skill if they are engaged in metacognitive activities from earlier grade. Therefore, many developing countries, including Indonesia, have established policies in which metacognitive aspects become a pivotal component in the competence standard of elementary education graduates.

Some previous studies especially in Indonesian context have revealed that students' metacognitive skill is still at the lowest level (Prayitno, 2011; Suratno, 2009; Hastuti et al., 2019). Even the metacognitive skill of elementary school teacher candidates is also

still at a low level (Hastuti & Haifaturrahmah, 2018). This is so ironic because metacognitive activity is a crucial indicator of student's cognitive development and a determinant in achieving learning objectives. The low metacognitive skill in elementary schools might have an impact on the low metacognitive skill in the next level of education. Therefore, the problem of the low metacognitive skill in early education needs to be solved.

One of the factors causing the students' low metacognitive skill is that learning activities that are designed are still teacher-centered and emphasize cognitive aspects. In addition, students are only involved in routine problems or problems not involving problem solving, so these routine problems have not been able to train students to think at a high level. Teacher-centered learning is believed to produce passive students; thus, there is no involvement of students' metacognitive activities (Rahmat & Chanunan, 2018). Besides, metacognition is closely related to problem solving. Metacognition arises when someone encounters unknown problems, uncertainties, questions, or dilemmas (King, Goodson, & Spiritual, 1993).

One of the solutions to improve students' metacognitive skill is through student-centered learning activities such as inquiry learning model. Inquiry learning model refers to the constructivist paradigm, in which students actively construct their own knowledge. Inquiry learning activities are designed to resemble the activities of a scientist, in which students are involved to question, analyze ideas, design strategies, and discuss the results and the meaning of the results (Ellwood & Abrams, 2018). Through inquiry activities, students build their knowledge actively so that the desired learning outcomes can be achieved. In inquiry learning activities, students are engaged in activities that are fundamentally open, student-centered, and directly based on real-life problems.

Inquiry learning is divided into three types: 1) structured inquiry, 2) guided inquiry, and 3) open inquiry. The type of inquiry learning that is suitable for elementary school students is guided inquiry learning because they do not yet have much experience in inquiry learning (Suastra, 2017; Margunayasa, et al, 2018). Guided inquiry emphasizes the importance of the process of discovery by students themselves. Guided inquiry has six stages: 1) orientation, 2) problem formulation, 3) hypothesis formulation, 4) data collection, 5) verification of results/hypothesis testing, and 6) conclusion.

Some previous studies have proven that inquiry learning can improve students' critical thinking skills (Thaiposri & Wannapiroon, 2015; Prayogi, Yuanita, & Wasis, 2018). Moreover, a research conducted by Ergul et. al. (2011) also uncovers that the use of guided inquiry teaching method can significantly improve scientific process skill and attitude of elementary school students. The inquiry learning model becomes popular and plays a crucial role in supporting higher-order thinking skills in various fields, particularly in science and mathematics (Hayes, 2002; Rooney, 2009; Towers, 2010). Many researchers believe that fostering high-level thinking among students of all ages is a major educational goal and high-level thinking is an important element of life success (Gough, 1991; Zohar et. al, 2001; Sousa, 2008). Inquiry learning can also help students develop metacognitive skill (Kuhlthau, 2010; Seraphin., et. al, 2012). Anderson & Krathwohl

(2001) defined three indicators of metacognitive skills as 1) plan, 2) evaluation, and 3) monitoring. The last few decades, a bunch of studies have investigated the effect of guided inquiry on higher-order thinking skills including metacognition; however, investigation on the effect of guided inquiry on the metacognitive skill of elementary school students is still limited and needs to be further researched (Suastra, 2017; Margunayasa, et al, 2018). Furthermore, this research will make a valuable contribution to the mathematics education literature especially in elementary schools in terms of the application of guided inquiry to improve elementary students' metacognitive skill in fractional material. Based on the results of previous observations, students experience a lot of concept errors in fraction material. The purpose of this research is investigate the effect of guided inquiry on the metacognitive skills of elementary school students. The expectation was that guided inquiry supported would provide significant improvement of student's metacognitive abilities and fraction concept understanding. In this study, the researchers tried to analyze different metacognitive skill between elementary school students who learned through the guided inquiry learning model and those who learned through conventional learning model.

METHOD

Population And Sample

This research was conducted in the first semester of the 2019 academic year in fractional material. The population of this research was the fifth grade students of Sandik 1 Public Elementary School in West Lombok Regency, West Nusa Tenggara, Indonesia. This study applied cluster random sampling by selecting two classes randomly, resulting one experimental class with a total of 28 students, taught using guided inquiry and control class with 27 students in total, taught using conventional learning model.

Research Design

This research used a combination of quantitative and qualitative methods (mixed method). Quantitative method was used to analyse data taken from the metacognitive skill tests of elementary school students after the application of guided inquiry. Furthermore, the qualitative method was applied to analyse data taken from observations both during class learning and group discussions, students' test results, and interview with selected students. To find out the effect of implementing guided inquiry in depth, all students in the experimental and control group were observed and interviewed related to their process of solving fraction problems. This study investigated two variables, consisting of applying guided inquiry as an independent variable and testing students' metacognitive abilities in solving fraction problems as a dependent variable.

The stages of guided inquiry in this study consisted of six: 1) orientation, 2) problem formulation, 3) hypothesis formulation, 4) data collection, 5) verification of results/hypothesis testing, and 6) conclusion. The conventional teaching model in this research refers to transferring knowledge from the teacher to students which usually starts with the teacher's brief explanation of the fractional material, continues with the student trying to answer some problems in the book or problems from the teacher and ends with

the presentation of the answers. Characteristics of conventional teaching model are the tendency to dominate teaching activities, transfer of knowledge from teacher to student, monotonous learning activities, one-way communication, many exercises in problem solving and teacher-cantered teaching.

The experimental design of this study was to prepare two class groups: the experimental and the control class, which were selected by cluster random sampling and examined through pre-test and post-test using a design in Table 1

Eq	uival	lent	pre-test	and	post-test	control	group	design

Group	Pre test	Treatment	Pos test	
A (n=28)	01	Х	02	
B (n=27)	O3	-	O4	

Table 1 shows that A is the experimental group applying guided inquiry and B represents the control group applying conventional learning. O1 and O3 are the two groups that have the same metacognitive abilities and are tested using pre-tests. O2 is the result of the experimental group, while O4 is the result of the control group. In this study, the effect of treatment is analysed using t-test. Figure 1 shows the triangulation mode in which qualitative data are triangulated with quantitative data to find out the effects of guided inquiry in improving students' metacognitive abilities in solving fraction problems.

Experimental Procedure

The experiments were carried out in 6 meetings, not including pre-test and post-test. The first step was to prepare two class groups: the experimental class and the control class, which were selected through purposive random sampling. Class A was the experimental group to apply inquiry learning, while class B served as the control group taught with conventional method. The second step was giving a pre-test to the two groups. The third step was validation process. There were two mathematics education experts validating the plan for implementing guided inquiry learning, student worksheets, and pre-test and post-test questions containing fraction problem solving. The fourth step was the treatment process. In this step, the researcher served as a teacher. In the experimental class, the students were taught using conventional method. The fifth step was giving a post-test. In this step, the students' metacognitive skill was analysed.

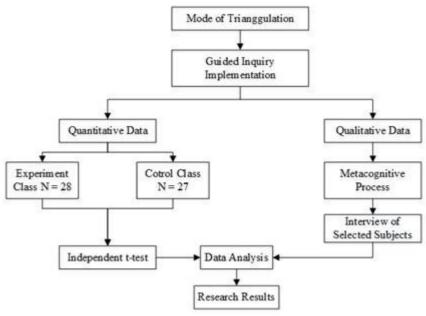


Figure 1. Mode of Triangulation

Instruments

The data of this study were obtained using some instruments such as guided inquiry lesson plan, student worksheets, mathematics problem solving test with fractions material, and interviews. Fractional material mathematics problem solving tests were used to collect students' metacognitive skill data. The fraction problem consisted of questions that integrated to metacognitive skills indicators such as planning, monitoring, and evaluation (Krathwohl, 2002). Indicators and description of metacognitive skills can be seen in Table 2.

Table 2 Indicators and Descriptions of Metacognitive Skills

No	Indicator	Description
1 Plan		• Setting goals (P1)
1		• Enabling relevant resources (P2)
		• Choosing the right strategy (P3)
`	Evaluation	• Determine the level of understanding of a person (E1)
2		• How to choose the right strategy (E2)
,	Monitoring	• Checking one's progress (M1)
3		Choose the appropriate improvement strategies
		when the chosen strategy does not work. (M2)

Metacognitive skills rubric consisted of seven scale (0-7) which includes: (1) the answer in his own words, (2) the order of a coherent answer, (3) the grammar or language, (4)

5

the reason (analysis/evaluation, creation), and (5) answer (right/less/not really/blank) (Corebima, 2009).

Data Analysis

Students in the experimental and control groups were given problem solving questions about fractional material during pre-test and post-test. Qualitative data were collected through unstructured interviews based on students' work result during the post-test. The statistical analysis were descriptive and inferential to analyse quantitative data. Descriptive statistic was used to show the means and standard deviations, while the inferential statistic was independent sample t-tests to test the effectiveness of guided inquiry between the experimental and the control class (Hilton et. al., 2004). The significance level used to compare the average scores of the experimental and control classes was 5% significance level.

FINDINGS

Based on the results of the interview and students' work, the percentage of students who perform the three metacognitive skills indicators during the post-test can be concluded in the following graphic.

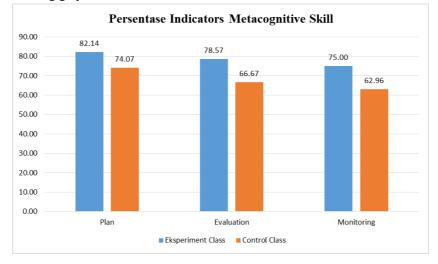
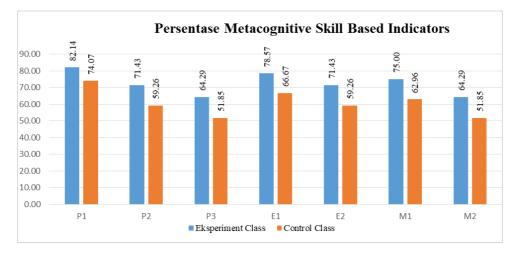


Figure 2 Percentages of Metacognitive Skill Indicators

To be more specific, Figure 3 shows the percentage of students who perform the metacognitive skills based on the description of each indicator such as setting goal (P1), enabling relevant sources (P2), choosing the right strategy (P3), determining the level of understanding of a person (E1), choosing the right strategy (E2), checking one's progress



(M1), and choose the appropriate improvement strategies when the chosen strategy does not work (M2).

Figure 3 Percentages of Metacognitive Skill Based Indicators

Furthermore, to test the effectiveness of guided inquiry between experiment class and control class, an independent sample t-test was used. Data normality test was examined before further analysis. The number of respondents was 55 students. As can be seen in Table 3 and Table 4, the pre-test results from both the experimental class and the control class are equal or not significantly different. This assessment refers to the assessment rubric to measure the metacognitive skills developed by Corebima (2009).

Table 3

The table displays pre-test results and mean values between the experimental and the control class.

Group	Ν	Mean	Std.Deviation	Std.Error Mean
Experimental Class	28	1.11	.832	.157
Control Class	27	1.04	.759	.146

The average score in the experimental class is 1.11 (SD = .832), while the control class is characterized by an average score of 1.04 (SD = .759). The difference in pre-test scores between the two groups is [t (55) = 0.293, p> 0.05], meaning that it is not significant at alpha .05 levels. This shows that the two groups were equal before treatment.

Table 4

The data below presents the comparison of pre-test score of experiment class and control class score using independent sample t-test

		Levene's Test for Equality of Variances		t-test for Equality of Means						
		F	Sig.	t	Df	Sig. (2- tailed)	Mean Difference	Std. Error Difference	Differ	al of the
Pre test	Equal variances assumed	1.127	.293	.326	53	.746	.70	.215	361	.501
	Equal variances not assumed			.327	52.841	.745	.70	.215	- .360	.500

Table 5

The table displays post-test results and mean values between the control class and the experimental class.

Group	Ν	Mean	Std. Deviation	Std. Error Mean
Experimental class	28	4.14	2.368	.448
Control class	27	2.07	1.615	.311

Table 5 shows the post-test results of the experimental class with the average score 4.14 (SD = 2.368), while the control class is 2.07 (SD = 1.615). Furthermore, Table 6 shows that the sig (2-tailed) t-test of the independent post-test t-test is 0.00 (p = <0.05), meaning that it is significant. This shows that the two classes are different in the metacognitive skill in solving fraction problems after the application of guided inquiry. Based on these results, it can be concluded that there is a significant influence on the application of guided inquiry learning models in improving students' metacognitive skill in solving fraction problems.

Table 6

The data below presents the comparison of post-test score of experiment class and control class score using independent sample t-test

		for Eq	Levene's Test t-test for Equal for Equality of Variances					ty of Means		
		F	Sig.	t	df	Sig. (2- tailed)	Mean Difference	Std. Error Difference	95% Conf Interval Differe	of the
								Difference	Lower	Upper
Post test	Equal variances assumed	2.42 0	.126	3.771	43	.000	2.069	5.49	.968	3.169
	Equal variances not assumed			3.796	47.789	.000	2.069	5.45	.973	3.165

Based on the results of students' answers in solving fraction problems, the data about students' metacognitive skill were obtained. In the experimental class, metacognitive activities occur when students solve mathematical problems with fractions. The following is the description of metacognitive activities carried out by two selected students to get deeper analysis named as S1 and S2.

Interview Result with S1 And S2

The stages in solving problems were analysed based on Polya's problem solving stages consisting of understanding problem, planning, implementing, and evaluating. In the stage of understanding the problem, S1 did plan. In this activity, S1 thinks the fraction combination if it is added or subtracted will result $\frac{3}{4}$. Next S1 thinks over it so that S1 understands that what is asked in the problem is to find the addition and subtraction of the two fractions whose results is $\frac{3}{4}$. This fact is proven from the results of the interview transcription with S1.

Q: Okay, what was your first thought after reading question number 1?

S1: at first, I thought about adding two fractions and subtracting two fractions that resulted $\frac{3}{4}$ (plan)

Then in the planning stage, S1 conducts evaluation which is marked by the shaded rectangular drawing activity, with the reason to make it easier to find all the addition and subtraction of fractions that results $\frac{3}{4}$. This fact emerges from the results of interview with S1 and the following is the transcription.

Q: Why did you choose this method, drawing a shaded rectangle?

S1: <u>To make it easier, ma'am, and we can also find all the addition and subtraction of</u> <u>fractions that get the result</u> $\frac{3}{4}$ (evaluation)

P: Okay then what next?

S1: First I drew fractions $\frac{1}{4}$ and $\frac{2}{4}$. Now if they are added, the result will be $\frac{3}{4}$. Then I drew another fraction $\frac{4}{4}$. Then if it is taken, the result is $\frac{3}{4}$. At the stage of implementing the plan, S1 implements the plan with illustrations of fractional images $\frac{1}{4}$ and $\frac{2}{4}$ and then added and the result is $\frac{3}{4}$.

Next, in the evaluating stage, S1 does a monitoring. This monitoring can be seen from the way S1 thinks. It is related to his final decision that there are two combinations of fractions that results $\frac{3}{4}$. Then S1 thinks it over that is reassessing his decision, by convincing himself that there are two fraction combinations that result $\frac{3}{4}$ by rechecking each written step and trying to find another combination. The following are the results of S1 think aloud.

Q: Okay, are you sure there are only two fraction combinations that result $\frac{3}{4}$?

S1: Yes ma'am

P: What makes you so sure?

S1: <u>Yes I have checked one by one but there is no more addition and subtraction of two</u> <u>fractions that result</u> $\frac{3}{4}$ (monitoring)

The results of S1 work can be seen in Figure 2.




Figure 2 The Result of S1's Work

At the stage of understanding the problem, S2 performs plan activities, so S2 understands what problem is asked in question number two that is related to the price of $1\frac{1}{2}$ kg of eggs. This fact is proven with the results of interview S1. The following is the interview transcription between researchers and S1

Q: What do you think after reading question number two?

S8: <u>I must look for the price of $1\frac{1}{2}$ kg of egg if it is known that the price of 1 kg of egg is</u> <u>IDR 10,000.00</u> (plan).

In the planning stage, S2 performs evaluation because S2 rethinks why choosing the strategy by changing mixed fraction $1\frac{1}{2}$ to ordinary fraction $\frac{3}{2}$ then multiplying it by 10,000. The reason for choosing this strategy is to make it easy to calculate. The following is the interview transcription.

Q: *Then how do you solve this problem?*

S2: First, I changed the mix fraction $1\frac{1}{2}$ into a regular fraction $\frac{3}{2}$ then multiply by 10,000.

Q: Why did you choose this method?

S5: <u>Yes, I changed it to a regular fraction so that it's easy to multiply it by</u> <u>10,000</u> (monitoring)

For the stage of carrying out the plan, S2 writes the decision as shown in Figure 3.

3. Ibu akan membeli telur sebanyak 1¹/₂ kg. Apabila harga telur per kg Rp10.000,00, berapa rupiah Ibu harus membayar 1¹/₂ kg telur tersebut?

RP.5.000,00 RP.10.000,00, = RP.15,000,00

Figure 3 The Result of S2's Work

DISCUSSION

Guided inquiry learning encourages students to be more actively involved in mathematics learning activities. The stages in the guided inquiry learning model can bring up aspects of metacognitive skill. The stages of guided inquiry in this study used six stages: 1) orientation, 2) problem formulation, 3) hypothesis formulation, 4) data collection, 5) verification of results/hypothesis testing, and 6) conclusion.

In the orientation phase, the teacher made apperception and associated the material to be learned with the previous materials about introduction of fractions, simple fractions, and comparison of fractions that have been learned in fourth grade. In this stage, there were several problems confronted by the researchers. The students' initial concept of fraction material in grade four was in fact still weak, so there was a need to work hard to stimulate their background knowledge. Before discussing the material, the students received information about the basic competences and learning objectives to be achieved, the scope of the material, the learning steps, and the stages of the inquiry learning model. Most of the interactions that occurred in the orientation stage were interactions between students and the teacher (the researcher). The activity of preparing students physically and psychologically through apperception can encourage the emergence of metacognitive activities. Elbers (2003) also states that interaction in learning in class encourages reflection.

In the stage of problem solving, students were given the problem of addition, subtraction, multiplication, and division of fractions through compiled student worksheets. The students were asked to make a group of 3 to 4. After that, the students were asked to learn all the instructions in the worksheet. In this stage, each group was also facilitated by transparent plastic learning media. The use of this media aims to help students deliver the concepts of addition, subtraction, multiplication, and division of fractions with different denominators. Instructions for using this media are also included in the student worksheet. It is in line with research conducted by Ellwood and Abrams (2018) stating that students' interaction especially in group discussions will give them feedback and increase students' motivation and achievement results. Hastuti and Sutarto (2017) emphasize that elementary school children have not been able to think abstractly, so there is a need for learning media to deliver concepts.

At the stage of constructing hypotheses, many questioning activities occur in group members. For example, the students asked about how to add and subtract two fractions with different denominators and how to multiply and divide two fractions. Students asked one another in a group or even they also asked the teacher. After questioning, students made hypotheses about how to add, subtract, multiply, and divide fractions. At this stage, there were several difficulties in terms of students' literacy ability, which was still low. Many students preferred asking to teacher to reading and finding out themselves. However, the teacher kept encouraging the students to read over and over and to understand the worksheets given from the first meeting to the last so that students could practice their literacy skills at the same time. Interactions that occurred in this stage are interactions between students and students, students with learning resources (student worksheets, textbooks, and transparent plastic media), and students and teachers (researcher). These interactions encourage the emergence of metacognitive activities. Metacognitive activities arise, as students learn to question and evaluate the opinions of peers in groups. It is supported by Chiu and Kuo (2010), who reveal that social metacognition in group discussions can construct students' knowledge and strategies so that they can help students learn and evaluate strategies.

In the data collection stage, the members of group one began to try to do the addition, subtraction, multiplication, and distribution using transparent plastic. They also began to answer all questions in the student worksheet. When observing this activity, it was found that there were some difficulties experienced by the group. For example, the students did not understand the guidelines for using the media on student worksheets, so the teacher provided them with direction so that students understood and found it themselves. Overall, the students were enthusiastic in this activity. When they found difficulties, they directly asked the teacher. Based on observation and interview, the students were more enthusiastic about learning because they felt they were more involved in the activities of fiddling with transparent plastic and discussing one another. This finding is similar to the finding of Elbers (2003) that interactions in inquiry learning will stimulate students to construct mathematical knowledge and encourage them to do the process of reflection.

In the hypothesis testing stage, students begin to double check whether the results of the hypotheses they made related to the addition, subtraction, multiplication, and division of fractions match the results of their experiments when using transparent plastic media. In this stage, there was student-student, students-learning resources, and students-teacher interactions. These interactions stimulate the students to get involved in metacognitive activities. From the findings, to add and subtract fractions, the denominator needs to be equated at first. In this stage, the students performed metacognitive activities by evaluating input from their friends and then changed their initial answer. This is consistent with the research of Hurme, Marenluoto, and Jarvela (2009) stating that metacognition arises more when it occurs in group discussions where one group member contributes and influences other members so that other members in the group respond and develop it.

In the last stage (conclusion), students concluded that to add and subtract two different denominators is to equate the denominator at first. Furthermore, multiplication can be done by multiplying the numerator by the numerator and the denominator by the denominator. Division is the opposite of multiplication operations. Then in the reflection stage, students were asked to describe the difficulties encountered and how to overcome them. Most students revealed that they had difficulty operating fractions that had large values because in this problem they were not likely to use transparent plastic media anymore. To operate fractions of great value, students need to be guided to be able to bring from the concrete to the abstract (from the use of media to abstract concepts). Teaching and learning process which are designed by the teacher refer to three stages of children development from Bruner. They are 1) Concrete 2) Iconic and 3) Abstract. Therefore, in the first stage, the teacher needs to facilitate the students by giving teaching media in order to make the students able to learn by playing through objects directly. In the second stage, which is iconic, the teacher needs to point the students in order to be able to be able to learn by visualization. In the last stage which is symbolic, the students are able to write the words in the form of symbol and mathematics sentence.

CONCLUSION

Based on data analysis and findings, it can be concluded that compared to conventional method, guided inquiry learning can improve students' metacognitive skill better. Each stage in inquiry learning can encourage students' metacognitive activities especially when they are involved in group discussions. It is implied that elementary school teachers need to implement media-assisted guided inquiry learning especially in mathematics learning. In addition, it is recommended that further researchers apply guided inquiry learning in other mathematical topics.

ACKNOWLEDGMENT

My Deepest Thanks goes to the Directorate of Research and Community Service (DRPM) Ristekdikti for the assistance provided in post-doctoral research grants with contract number 125/G164/U.LPPM/K/B.07/V/2019.

REFERENCES

Chiu, M. M., & Kuo, S.W. (2010). From Metacognition to Social Metacognition: Similarities, Differences, And Learning. *Journal of Education Research*, *3*(4), 321-338. Retrieved from <u>https://www.researchgate.net/publication/291046856</u>

Biryukov, P. (2014). Metacognitive Aspects of Solving Combinatorics Problems. *Journal Mathematic Teaching And Learning*, 25(1), 1-19. Retrieved from <u>http://www.cimt.org.uk/journal/biryukov.pdf</u>

Dorr, L., & Perels, F. (2019). Improving Metacognitive Abilities As An Important Prerequisite for Self-Regulated Learning in Preschool Children. *International Electronic Journal of Elementary Education*, 11(5), 449-459. doi: 10.26822/iejee.2019553341.

Elbers, E. D. (2003). Classroom Interaction As Reflection: Learning And Teaching Mathematics In A Community of Inquiry. *Educational Studies in Mathematics*, 54(2), 77-99. doi: 10.1023/B:EDUC.0000005211.95182.90.

13

Ellwood, R., & Abrams, E. (2018). Student's Social Interaction In Inquiry-Based Science Education: How Experiences Of Flow Can Increase Motivation And Achievement. *Cultural Studies of Science Education*, *13*(2), 395–427. doi:10.1007/s11422-016-9769-x

Ergul, R., Simsekli, Y., Calis, S., Ozdilek, Z., Gocmencelebi, S., & Sanli, M. (2011). The effects of inquiry-based science teaching on elementary school students' science process skills and science attitudes. *Bulgarian Journal of Science and Education Policy*, *5*(1), 48–68. Retrieved from: <u>http://bjsep.org/getfile.php?id=88</u>

Flavell, J. H., Miller, P. H., & Miller, S. A. (2002). *Cognitive Development*. New Jersey: Prentice Hall.

Gough, D. (1991). Thinking About Thinking. Alexandria, VA: National Association of Elementary School Principals.

Hastuti, I. D., Nusantara, T., Subanji., & Susanto, H. (2016). Constructive Metacognitive Activity Shift in Mathematical Problem Solving. *Educational Research and Reviews*, *11*(8), 656-667. doi: 10.5897/ERR2016.2731

Hastuti, I. D., & Haifaturrahmah. (2018). Analisis Kemampuan Metakognisi Mahasiswa PGSD Dalam Menyelesaikan Masalah Matematika. *Jurnal Pendidik Indonesia*, 1(2), 103-110.

Hastuti, I. D & Sutarto. (2018). *Bahan Manipualtif Dalam Pembelajaran Matematika SD*. Mataram: LPP Mandala

Hayes, M.T. (2002). Elementary Pre-service Teachers' Struggles to Define Inquiry Based Science Teaching. *Journal of Science Teacher Education*, *13*(2), 147-165. doi: 10.1023/A:1015169731478.

Hurme, T. R., Marenluoto, K., & Jarvela, S. (2009). Socially Shared Metacognition of Pre-Service Primary Teachers in a Computer-Supported Mathematics Course and Their Feelings of Task Difficulty: a Case Study. *Educational Research and Evaluation*, *15*(5), 503-524. <u>https://doi.org/10.1080/13803610903444659</u>

Kim, Y. R., Park, M. S., Moore, T. J., & Varma, S. (2013). Multiple Levels of Metacognition And Their Elicitation Through Complex Problem-Solving Tasks. *Journal of Mathematical Behavior*, *32*(2), 377-396. <u>https://doi.org/10.1016/j.jmathb.2013.04.002</u>

King, F. J, Goodson, L., & Rohani, F. (1993). *Higher Order Thinking Skills. Assessment & Evaluation Educational Services Program.* New York: the Educational Services Program

Kuzle, A. (2013). Patterns of Metacognitive Behavior During Mathematics Problem-Solving in a Dynamic Geometry Environment. *International Electronic Journal of Mathematics Education*, 8(1), 20-40. Retrieved from: <u>https://www.iejme.com/download/patterns-of-metacognitive-behavior-during</u> <u>mathematics-problem-solving-in-a-dynamic-geometry.pdf</u> Kuhlthau, C. C. (2010). Guided inquiry: School libraries in the 21st century. *School Libraries Worldwide*, 16(1), 1-11. Retrieved from: http://wp.comminfo.rutgers.edu/ckuhlthau/wp-content/uploads/sites/185/2016/02/GI-School-Librarians-in-the-21-Century.pdf

Margunayasa, I. G., Dantes, N., Marhaeni, A. A. I. N., & Suastra, I. W. (2019). The Effect of Guided Inquiry Learning and Cognitive Style on Science Learning Achievement. *International Journal of Instruction, 12* (1), 737-750. doi: 10.29333/iji.2019.12147a.

Towers, J. (2010). Learning to teach mathematics through inquiry: a focus on the relationship between describing and enacting inquiry-oriented teaching. *Journal of Mathematics Teacher Education*, 13(3), 243-263. doi: 10.1007/s10857-009-9137-9.

Prayitno, B. A. (2011). Pengembangan perangkat pembelajaran IPA Biologi SMP berbasis inkuiri terbimbing dipadu kooperatif STAD serta pengaruhnya terhadap kemampuan berpikir tingkat tinggi, metakognisi, dan keterampilan proses sains pada siswa berkemampuan akademik atas dan bawah. Universitas Negeri Malang.

Prayogi, S., Yuanita, L., & Wasis. (2018). Critical Inquiry Based Learning: A Model of Learning to Promote Critical Thinking Among Prospective Teachers of Physic. *Turkish Science Education*, *15*(1), 43-56. doi: 10.12973/tused.10220a.

Rahmat, I & Chanunan, S. (2018). Open Inquiry in Facilitating Metacognitive Skills on High School Biology Learning: An Inquiry on Low and High Academic Ability. *International Journal of Instruction*, 11(4), 593-606. doi: 10.12973/iji.2018.11437a.

Rooney, C. (2012). How am I using inquiry-based learning to improve my practice and to encourage higher order thinking among my students of mathematics. *Educational Journal of Living Theories*, 5(2), 99-127.

Seraphin, K. D., Philippoff, J., Kaupp, L., & Vallin, L.M. (2012). Metacognition as means to increase the effectiveness of inquiry-based science education. *Science Education International*, 23(4), 366-382

Suratno, T. (2009). Lesson study in Indonesia: the case of Indonesia university of education. Paper presented at the World Association of Lesson Studies International Conference, Hong Kong Institute of Education, Hong Kong. doi: 10.1108/20468251211256410

Sousa, D. A. (2008). *How the Brain Learns Mathematics*. Thousand Oaks, CA: Corwin Press.

Suastra, I W. (2017). Pembelajaran Sains Terkini: Mendekatkan Siswa dengan Lingkungan Alamiah dan Sosial Budaya Singaraja. Universitas Pendidikan Ganesha.

Tarrant, P & Holt, D. (2016). *Metacognition in The Primary Classroom*. Abingdon: New York

Thaiposri P, & Wannapiroon, P. (2015). Enhancing Students' Critical Thinking Skills Through Teaching and Learning by Inquiry-based Learning Activities Using Social

15

Network and Cloud Computing. *Procedia Social and Behavioral Sciences*, 17(4), 2137-2144. doi: 10.1016/j.sbspro.2015.02.013

Wismath, S., Orr, D., & Good, B. (2014). Metacognition: Student Reflections on Problem Solving. *Journal on Excellence in College Teaching*, 25(2), 69-90.

Van der Stel, M., & Veenman, M. V. J. (2014). Metacognitive skills and intellectual ability of young adolescents: A longitudinal study from a developmental perspective. *European Journal of Psychology of Education*, 29(1), 117-137. https://doi.org/10.1007/s10212-013-0190-5

Winne, P., & Hadwin, A. (2008). *The weave of motivation and self-regulated learning*. *In D.H., Schunk & B.J., Zimmerman (Eds.), Motivation and self-regulated learning: Theory, research, and applications* (pp. 297–314). Mahwah, NJ: Erlbaum.

Zohar, A., Degani, A., & Vaaknin, E. (2001). Teachers' beliefs about low-achieving students and higher order thinking. *Teaching and Teacher Education*, *17*(4), 469-485. doi: 10.1016/S0742-051X(01)00007-5

International Journal of Instruction e-ISSN: 1308-1470 • www.e-iji.net



October 2020 • Vol.13, No.4 p-ISSN: 1694-609X pp.OnlineFirst

> Received: 28/08/2019 Revision: 09/04/2020 Accepted: 30/04/2020 OnlineFirst:19/07/2020

The Effect of Guided Inquiry Learning in Improving Metacognitive Skill of Elementary School Students

Intan Dwi Hastuti

Elementary School Teacher Education, Faculty of Teacher Training and Education, Universitas Muhammadiyah Mataram, Indonesia, *intandwihastuti88@gmail.com*

Surahmat

Mathematics Education, Faculty of Teacher Training and Education, Islamic University of Malang, Indonesia, *caksurahmat@yahoo.com*

Sutarto

Mathematics Education = culty of Mathematics and Natural Sciences Education, IKIP Mataram, Indonesia, *sutarto@ikipmataram.ac.id*

Dafik

Prof., Mathematics Education, Faculty of Teacher Training and Education, Universitas Jember, Indonesia, *d.dafik@gmail.com*

This study aimed to analyse the effect of guided inquiry learning in improving metacognitive skill of elementary school students in fractional materials. This type of research was a mixed of quantitative and qualitative methods. The subjects of this study consisted of 55 fifth grade students. Two learning models – the guided inquiry learning and conventional learning – were compared. The students' metacognitive skills were measured through fractional material problem solving tests. The quantitative data analysis used descriptive and inferential statistical tests, while the qualitative data were collected through unstructured interviews. Based on the data analysis, it was found that the sig (2-tailed) t-test from the independent post-test t-test was 0.00 (p = <0.05), indicating that there was significant difference. This shows that the students' metacognitive skill of the two classes were different in solving fraction problems after the application of guided inquiry. Thus, it can be concluded that there is a significant influence on the application of guided inquiry learning in improving students' metacognitive skill in solving fraction problems.

Keywords: guided inquiry, metacognitive skill, elementary school, fraction, guided inquiry learning, elementary school students

Citation: Hastuti, I. D., Surahmat, Sutarto, & Dafik. (2020). The Effect of Guided Inquiry Learning in Improving Metacognitive Skill of Elementary School Students. *International Journal of Instruction*, 13(4), .

The Effect of Guided Inquiry Learning in Improving ...

INTRODUCTION

Metacognitive skill is an indicator that is emphasized in the achievement of learning objectives. The involvement of metacognitive skill becomes an important component in learning activities because it can encourage higher-order thinking skills (Kuzle, 2013; Biryukov, 2014; Wismath, Orr, & Good, 2014). Metacognition is defined as a part of higher-level thinking skills that includes understanding, analysis, and control of cognitive processes (Dorr & Perels, 2019; Flavell, Miller, & Miller 2002). Metacognition can also be defined as the ability to think about what has been thought which includes three activities such as awareness, regulation, and evaluation (Hastuti, Nusantara, Subanji, & Susanto, 2016).

Based on the result of a study, it was revealed that metacognitive abilities develop along with age and uniquely this development occurs continuously (van der Stel & Veenman, 2014). Therefore, it is feasible to analyze how to develop children's metacognitive skill as a key aspect of independent learning at an early stage (Winne & Hadwin, 2008). Moreover, Tarrant and Holt (2017) explain how to develop a metacognitive approach to elementary school students. According to them, students will have better metacognitive skill if they are engaged in metacognitive activities from earlier grade. Therefore, many developing countries, including Indonesia, have established policies in which metacognitive aspects become a pivotal component in the competence standard of elementary education graduates.

Some previous studies especially in Indonesian context have revealed that students' metacognitive skill is still at the lowest level (Prayitno, 2011; Suratno, 2009; Hastuti et al., 2019). Even the metacognitive skill of elementary school teacher candidates is also still at a low level (Hastuti & Haifaturrahmah, 2018). This is so ironic because metacognitive activity is a crucial indicator of student's cognitive development and a determinant in achieving learning objectives. The low metacognitive skill in elementary schools might have an impact on the low metacognitive skill in the next level of education. Therefore, the problem of the low metacognitive skill in early education needs to be solved.

One of the factors causing the students' low metacognitive skill is that learning activities that are designed are still teacher-centered and emphasize cognitive aspects. In addition, students are only involved in routine problems or problems not involving problem solving, so these routine problems have not been able to train students to think at a high level. Teacher-centered learning is believed to produce passive students; thus, there is no involvement of students' metacognitive activities (Rahmat & Chanunan, 2018). Besides, metacognition is closely related to problem solving. Metacognition arises when someone encounters unknown problems, uncertainties, questions, or dilemmas (King, Goodson, & Spiritual, 1993).

One of the solutions to improve students' metacognitive skill is through student-centered learning activities such as inquiry learning model. Inquiry learning model refers to the constructivist paradigm, in which students actively construct their own knowledge. Inquiry learning activities are designed to resemble the activities of a scientist, in which

Hastuti, Surahmat, Sutarto & Dafik

students are involved to question, analyze ideas, design strategies, and discuss the results and the meaning of the results (Ellwood & Abrams, 2018). Through inquiry activities, students build their knowledge actively so that the desired learning outcomes can be achieved. In inquiry learning activities, students are engaged in activities that are fundamentally open, student-centered, and directly based on real-life problems.

Inquiry learning is divided into three types: 1) structured inquiry, 2) guided inquiry, and 3) open inquiry. The type of inquiry learning that is suitable for elementary school students is guided inquiry learning because they do not yet have much experience in inquiry learning (Suastra, 2017; Margunayasa, et al, 2018). Guided inquiry emphasizes the importance of the process of discovery by students themselves. Guided inquiry has six stages: 1) orientation, 2) problem formulation, 3) hypothesis formulation, 4) data collection, 5) verification of results/hypothesis testing, and 6) conclusion.

Some previous studies have proven that inquiry learning can improve students' critical thinking skills (Thaiposri & Wannapiroon, 2015; Prayogi, Yuanita, & Wasis, 2018). Moreover, a research conducted by Ergul et. al. (2011) also uncovers that the use of guided inquiry teaching method can significantly improve scientific process skill and attitude of elementary school students. The inquiry learning model becomes popular and plays a crucial role in supporting higher-order thinking skills in various fields, particularly in science and mathematics (Hayes, 2002; Rooney, 2009; Towers, 2010). Many researchers believe that fostering high-level thinking among students of all ages is a major educational goal and high-level thinking is an important element of life success (Gough, 1991; Zohar et. al, 2001; Sousa, 2008). Inquiry learning can also help students develop metacognitive skill (Kuhlthau, 2010; Seraphin., et. al, 2012). Anderson & Krathwohl (2001) defined three indicators of metacognitive skills as 1) plan, 2) evaluation, and 3) monitoring. The last few decades, a bunch of studies have investigated the effect of guided inquiry on higher-order thinking skills including metacognition; however, investigation on the effect of guided inquiry on the metacognitive skill of elementary school students is still limited and needs to be further researched (Suastra, 2017; Margunayasa, et al, 2018). Furthermore, this research will make a valuable contribution to the mathematics education literature especially in elementary schools in terms of the application of guided inquiry to improve elementary students' metacognitive skill in fractional material. Based on the results of previous observations, students experience a lot of concept errors in fraction material. The purpose of this research is investigate the effect of guided inquiry on the metacognitive skills of elementary school students. The expectation was that guided inquiry supported would provide significant improvement of student's metacognitive abilities and fraction concept understanding. In this study, the researchers tried to analyze different metacognitive skill between elementary school students who learned through the guided inquiry learning model and those who learned through conventional learning model.

METHOD

Population and Sample

This research was conducted in the first semester of the 2019 academic year in fractional material. The population of this research was the fifth grade students of Sandik 1 Public Elementary School in West Lombok Regency, West Nusa Tenggara, Indonesia. This study applied cluster random sampling by selecting two classes randomly, resulting one experimental class with a total of 28 students, taught using guided inquiry and control class with 27 students in total, taught using conventional learning model.

Research Design

This research used a combination of quantitative and qualitative methods (mixed method). Quantitative method was used to analyse data taken from the metacognitive skill tests of elementary school students after the application of guided inquiry. Furthermore, the qualitative method was applied to analyse data taken from observations both during class learning and group discussions, students' test results, and interview with selected students. To find out the effect of implementing guided inquiry in depth, all students in the experimental and control group were observed and interviewed related to their process of solving fraction problems. This study investigated two variables, consisting of applying guided inquiry as an independent variable and testing students' metacognitive abilities in solving fraction problems as a dependent variable.

The stages of guided inquiry in this study consisted of six: 1) orientation, 2) problem formulation, 3) hypothesis formulation, 4) data collection, 5) verification of results/hypothesis testing, and 6) conclusion. The conventional teaching model in this research refers to transferring knowledge from the teacher to students which usually starts with the teacher's brief explanation of the fractional material, continues with the student trying to answer some problems in the book or problems from the teacher and ends with the presentation of the answers. Characteristics of conventional teaching model are the tendency to dominate teaching activities, transfer of knowledge from teacher to student, monotonous learning activities, one-way communication, many exercises in problem solving and teacher-cantered teaching.

The experimental design of this study was to prepare two class groups: the experimental and the control class, which were selected by cluster random sampling and examined through pre-test and post-test using a design in Table 1

Equivalent Pre-test and Post-test Control Group Design						
Group	Pre test	Treatment	Pos test			
A (n=28)	01	Х	O2			
B (n=27)	O3	-	O4			

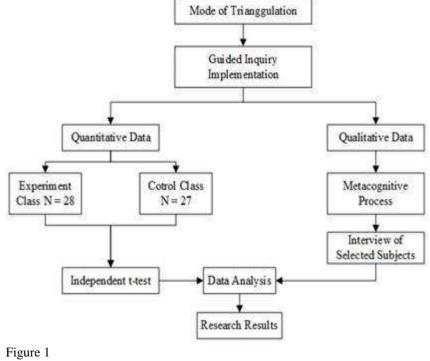
Table 1 Equivalent Pre-test and Post-test Control Group Design

Table 1 shows that A is the experimental group applying guided inquiry and B represents the control group applying conventional learning. O1 and O3 are the two groups that have the same metacognitive abilities and are tested using pre-tests. O2 is

the result of the experimental group, while O4 is the result of the control group. In this study, the effect of treatment is analysed using t-test. Figure 1 shows the triangulation mode in which qualitative data are triangulated with quantitative data to find out the effects of guided inquiry in improving students' metacognitive abilities in solving fraction problems.

Experimental Procedure

The experiments were carried out in 6 meetings, not including pre-test and post-test. The first step was to prepare two class groups: the experimental class and the control class, which were selected through purposive random sampling. Class A was the experimental group to apply inquiry learning, while class B served as the control group taught with conventional method. The second step was giving a pre-test to the two groups. The third step was validation process. There were two mathematics education experts validating the plan for implementing guided inquiry learning, student worksheets, and pre-test and post-test questions containing fraction problem solving. The fourth step was the treatment process. In this step, the researcher served as a teacher. In the experimental class, the students are involved in guided inquiry learning activities. Meanwhile, in the control class, the students were taught using conventional method. The fifth step was giving a post-test. In this step, the students' metacognitive skill was analysed.



Mode of Triangulation

Instruments

The data of this study were obtained using some instruments such as guided inquiry lesson plan, student worksheets, mathematics problem solving test with fractions material, and interviews. Fractional material mathematics problem solving tests were used to collect students' metacognitive skill data. The fraction problem consisted of questions that integrated to metacognitive skills indicators such as planning, monitoring, and evaluation (Krathwohl, 2002). Indicators and description of metacognitive skills can be seen in Table 2.

Table 2

Indicators and Descriptions of Metacognitive Skills

No	Indicator	Description
1	Plan	• Setting goals (P1)
		• Enabling relevant resources (P2)
		• Choosing the right strategy (P3)
2	Evaluation	• Determine the level of understanding of a person (E1)
		• How to choose the right strategy (E2)
3	Monitoring	• Checking one's progress (M1)
		Choose the appropriate improvement strategies
		when the chosen strategy does not work. (M2)

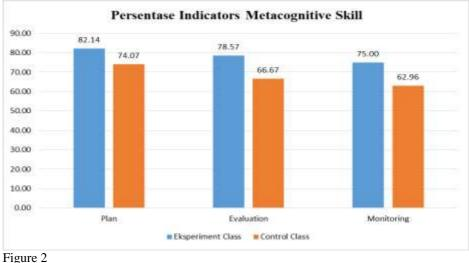
Metacognitive skills rubric consisted of seven scale (0-7) which includes: (1) the answer in his own words, (2) the order of a coherent answer, (3) the grammar or language, (4) the reason (analysis/evaluation, creation), and (5) answer (right/less/not really/blank) (Corebima, 2009).

Data Analysis

Students in the experimental and control groups were given problem solving questions about fractional material during pre-test and post-test. Qualitative data were collected through unstructured interviews based on students' work result during the post-test. The statistical analysis were descriptive and inferential to analyse quantitative data. Descriptive statistic was used to show the means and standard deviations, while the inferential statistic was independent sample t-tests to test the effectiveness of guided inquiry between the experimental and the control class (Hilton et. al., 2004). The significance level used to compare the average scores of the experimental and control classes was 5% significance level.

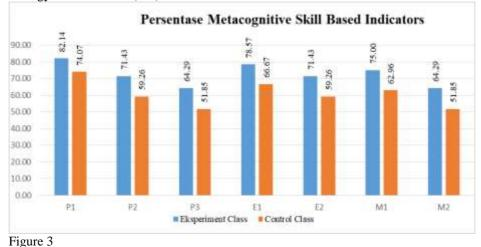
FINDINGS

Based on the results of the interview and students' work, the percentage of students who perform the three metacognitive skills indicators during the post-test can be concluded in the following graphic.



Percentages of Metacognitive Skill Indicators

To be more specific, Figure 3 shows the percentage of students who perform the metacognitive skills based on the description of each indicator such as setting goal (P1), enabling relevant sources (P2), choosing the right strategy (P3), determining the level of understanding of a person (E1), choosing the right strategy (E2), checking one's progress (M1), and choose the appropriate improvement strategies when the chosen strategy does not work (M2).



Percentages of Metacognitive Skill Based Indicators

Furthermore, to test the effectiveness of guided inquiry between experiment class and control class, an independent sample t-test was used. Data normality test was examined

before further analysis. The number of respondents was 55 students. As can be seen in Table 3 and Table 4, the pre-test results from both the experimental class and the control class are equal or not significantly different. This assessment refers to the assessment rubric to measure the metacognitive skills developed by Corebima (2009).

Table 3

The Table Displays Pre-test Results and Mean Values between the Experimental and the Control Class

Group	Ν	Mean	Std.Deviation	Std.Error Mean
Experimental Class	28	1.11	.832	.157
Control Class	27	1.04	.759	.146

The average score in the experimental class is 1.11 (SD = .832), while the control class is characterized by an average score of 1.04 (SD = .759). The difference in pre-test scores between the two groups is [t (55) = 0.293, p> 0.05], meaning that it is not significant at alpha .05 levels. This shows that the two groups were equal before treatment.

Table 4

The Data below Presents the Comparison of Pre-test Score of Experiment Class and Control Class Score using Independent Sample T-Test

		Levene for Equ Varianc	ality of	t-test f	or Equalit	y of Means				
		F	Sig.	t	Df	Sig. (2- tailed)	Mean Difference	Std. Error Difference	Differ	al of the
Pre test	Equal variances assumed	1.127	.293	.326	53	.746	.70	.215	- .361	.501
	Equal variances not assumed			.327	52.841	.745	.70	.215	- .360	.500

Table 5

The Table Displays Post-test Results and Mean Values between the Control Class and the Experimental Class

Group	Ν	Mean	Std. Deviation	Std. Error Mean
Experimental class	28	4.14	2.368	.448
Control class	27	2.07	1.615	.311

Table 5 shows the post-test results of the experimental class with the average score 4.14 (SD = 2.368), while the control class is 2.07 (SD = 1.615). Furthermore, Table 6 shows that the sig (2-tailed) t-test of the independent post-test t-test is 0.00 (p = <0.05), meaning that it is significant. This shows that the two classes are different in the metacognitive skill in solving fraction problems after the application of guided inquiry. Based on these results, it can be concluded that there is a significant influence on the

application of guided inquiry learning models in improving students' metacognitive skill in solving fraction problems.

Table 6

The Data below Presents the Comparison of Post-test Score of Experiment Class and Control Class Score using Independent Sample T-Test

		Levene for Equ of Vari	ality	t-test	for Equali	ity of Mea	ns			
		F	Sig.	t	df	Sig. (2- tailed)	Mean Differenc	Std. e Error Difference	Interva Differe	nce
Post test	Equal variances assumed	2.420	.126	3.771	43	.000	2.069	5.49	Lower .968	Upper 3.169
	Equal variances not assumed			3.796	47.789	.000	2.069	5.45	.973	3.165

Based on the results of students' answers in solving fraction problems, the data about students' metacognitive skill were obtained. In the experimental class, metacognitive activities occur when students solve mathematical problems with fractions. The following is the description of metacognitive activities carried out by two selected students to get deeper analysis named as S1 and S2.

Interview Result with S1 And S2

The stages in solving problems were analysed based on Polya's problem solving stages consisting of understanding problem, planning, implementing, and evaluating. In the stage of understanding the problem, S1 did plan. In this activity, S1 thinks the fraction

combination if it is added or subtracted will result $\frac{3}{4}$. Next S1 thinks over it so that S1 understands that what is asked in the problem is to find the addition and subtraction of

the two fractions whose results is $\frac{3}{4}$. This fact is proven from the results of the interview transcription with S1.

Q: Okay, what was your first thought after reading question number 1?

S1: at first, I thought about adding two fractions and subtracting two fractions that

<u>resulted</u> (plan)

Then in the planning stage, S1 conducts evaluation which is marked by the shaded rectangular drawing activity, with the reason to make it easier to find all the addition and

subtraction of fractions that results $\frac{3}{4}$. This fact emerges from the results of interview with S1 and the following is the transcription.

Q: Why did you choose this method, drawing a shaded rectangle?

S1: To make it easier, ma'am, and we can also find all the addition and subtraction of

<u>fractions that get the result</u> $\frac{3}{4}$ (evaluation)

P: Okay then what next?

S1: First I drew fractions $\frac{1}{4}$ and $\frac{2}{4}$. Now if they are added, the result will be $\frac{3}{4}$. Then I drew another fraction $\frac{4}{4}$. Then if it is taken, the result is $\frac{3}{4}$. At the stage of implementing the plan, S1 implements the plan with illustrations of fractional images $\frac{1}{4}$ and $\frac{2}{4}$ and then added and the result is $\frac{3}{4}$.

Next, in the evaluating stage, S1 does a monitoring. This monitoring can be seen from the way S1 thinks. It is related to his final decision that there are two combinations of

fractions that results $\frac{2}{3}$. Then S1 thinks it over that is reassessing his decision, by

convincing himself that there are two fraction combinations that result $\frac{3}{4}$ by rechecking each written step and trying to find another combination. The following are the results of S1 think aloud.

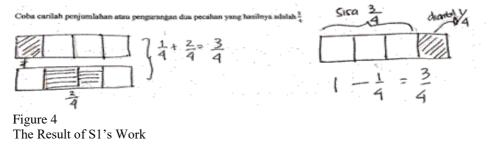
Q: Okay, are you sure there are only two fraction combinations that result $\frac{3}{4}$?

- S1: Yes ma'am
- P: What makes you so sure?

S1: Yes I have checked one by one but there is no more addition and subtraction of two

<u>fractions that result</u> (monitoring)

The results of S1 work can be seen in Figure 4.



Hastuti, Surahmat, Sutarto & Dafik

At the stage of understanding the problem, S2 performs plan activities, so S2 understands what problem is asked in question number two that is related to the price

of $1\frac{1}{2}$ kg of eggs. This fact is proven with the results of interview S1. The following is the interview transcription between researchers and S1

Q: What do you think after reading question number two?

S8: <u>I must look for the price of $1\frac{1}{2}$ kg of egg if it is known that the price of 1 kg of egg is</u> IDR 10,000.00 (plan).

In the planning stage, S2 performs evaluation because S2 rethinks why choosing the

strategy by changing mixed fraction $1\frac{1}{2}$ to ordinary fraction $\frac{3}{2}$ then multiplying it by 10,000. The reason for choosing this strategy is to make it easy to calculate. The following is the interview transcription.

Q: Then how do you solve this problem?

S2: First, I changed the mix fraction $1\frac{1}{2}$ into a regular fraction $\frac{3}{2}$ then multiply by 10,000.

Q: Why did you choose this method?

S5: <u>Yes, I changed it to a regular fraction so that it's easy to multiply it by</u> <u>10,000</u> (monitoring)

For the stage of carrying out the plan, S2 writes the decision as shown in Figure 5.

 Ibu akan membeli telur sebanyak 1¹/₂ kg. Apabila harga telur per kg Rp10.000,00, berapa rupiah Ibu harus membayar 1¹/₂ kg telur tersebut?

3 × Rp, 10,000,00, = PP.15,000,00

Figure 5 The Result of S2's Work

DISCUSSION

Guided inquiry learning encourages students to be more actively involved in mathematics learning activities. The stages in the guided inquiry learning model can bring up aspects of metacognitive skill. The stages of guided inquiry in this study used six stages: 1) orientation, 2) problem formulation, 3) hypothesis formulation, 4) data collection, 5) verification of results/hypothesis testing, and 6) conclusion.

In the orientation phase, the teacher made apperception and associated the material to be learned with the previous materials about introduction of fractions, simple fractions, and

The Effect of Guided Inquiry Learning in Improving ...

comparison of fractions that have been learned in fourth grade. In this stage, there were several problems confronted by the researchers. The students' initial concept of fraction material in grade four was in fact still weak, so there was a need to work hard to stimulate their background knowledge. Before discussing the material, the students received information about the basic competences and learning objectives to be achieved, the scope of the material, the learning steps, and the stages of the inquiry learning model. Most of the interactions that occurred in the orientation stage were interactions between students and the teacher (the researcher). The activity of preparing students physically and psychologically through apperception can encourage the emergence of metacognitive activities. Elbers (2003) also states that interaction in learning in class encourages reflection.

In the stage of problem solving, students were given the problem of addition, subtraction, multiplication, and division of fractions through compiled student worksheets. The students were asked to make a group of 3 to 4. After that, the students were asked to learn all the instructions in the worksheet. In this stage, each group was also facilitated by transparent plastic learning media. The use of this media aims to help students deliver the concepts of addition, subtraction, multiplication, and division of fractions with different denominators. Instructions for using this media are also included in the student worksheet. It is in line with research conducted by Ellwood and Abrams (2018) stating that students' interaction especially in group discussions will give them feedback and increase students' motivation and achievement results. Hastuti and Sutarto (2017) emphasize that elementary school children have not been able to think abstractly, so there is a need for learning media to deliver concepts.

At the stage of constructing hypotheses, many questioning activities occur in group members. For example, the students asked about how to add and subtract two fractions with different denominators and how to multiply and divide two fractions. Students asked one another in a group or even they also asked the teacher. After questioning, students made hypotheses about how to add, subtract, multiply, and divide fractions. At this stage, there were several difficulties in terms of students' literacy ability, which was still low. Many students preferred asking to teacher to reading and finding out themselves. However, the teacher kept encouraging the students to read over and over and to understand the worksheets given from the first meeting to the last so that students could practice their literacy skills at the same time. Interactions that occurred in this stage are interactions between students and students, students with learning resources (student worksheets, textbooks, and transparent plastic media), and students and teachers (researcher). These interactions encourage the emergence of metacognitive activities. Metacognitive activities arise, as students learn to question and evaluate the opinions of peers in groups. It is supported by Chiu and Kuo (2010), who reveal that social metacognition in group discussions can construct students' knowledge and strategies so that they can help students learn and evaluate strategies.

In the data collection stage, the members of group one began to try to do the addition, subtraction, multiplication, and distribution using transparent plastic. They also began to answer all questions in the student worksheet. When observing this activity, it was found

Hastuti, Surahmat, Sutarto & Dafik

that there were some difficulties experienced by the group. For example, the students did not understand the guidelines for using the media on student worksheets, so the teacher provided them with direction so that students understood and found it themselves. Overall, the students were enthusiastic in this activity. When they found difficulties, they directly asked the teacher. Based on observation and interview, the students were more enthusiastic about learning because they felt they were more involved in the activities of fiddling with transparent plastic and discussing one another. This finding is similar to the finding of Elbers (2003) that interactions in inquiry learning will stimulate students to construct mathematical knowledge and encourage them to do the process of reflection.

In the hypothesis testing stage, students begin to double check whether the results of the hypotheses they made related to the addition, subtraction, multiplication, and division of fractions match the results of their experiments when using transparent plastic media. In this stage, there was student-student, students-learning resources, and students-teacher interactions. These interactions stimulate the students to get involved in metacognitive activities. From the findings, to add and subtract fractions, the denominator needs to be equated at first. In this stage, the students performed metacognitive activities by evaluating input from their friends and then changed their initial answer. This is consistent with the research of Hurme, Marenluoto, and Jarvela (2009) stating that metacognition arises more when it occurs in group discussions where one group member contributes and influences other members so that other members in the group respond and develop it.

In the last stage (conclusion), students concluded that to add and subtract two different denominators is to equate the denominator at first. Furthermore, multiplication can be done by multiplying the numerator by the numerator and the denominator by the denominator. Division is the opposite of multiplication operations. Then in the reflection stage, students were asked to describe the difficulties encountered and how to overcome them. Most students revealed that they had difficulty operating fractions that had large values because in this problem they were not likely to use transparent plastic media anymore. To operate fractions of great value, students need to be guided to be able to bring from the concrete to the abstract (from the use of media to abstract concepts). Teaching and learning process which are designed by the teacher refer to three stages of children development from Bruner. They are 1) Concrete 2) Iconic and 3) Abstract. Therefore, in the first stage, the teacher needs to facilitate the students by giving teaching media in order to make the students able to learn by playing through objects directly. In the second stage, which is iconic, the teacher needs to point the students in order to be able to learn by visualization. In the last stage which is symbolic, the students are able to write the words in the form of symbol and mathematics sentence.

CONCLUSION

Based on data analysis and findings, it can be concluded that compared to conventional method, guided inquiry learning can improve students' metacognitive skill better. Each stage in inquiry learning can encourage students' metacognitive activities especially when they are involved in group discussions. It is implied that elementary school

teachers need to implement media-assisted guided inquiry learning especially in mathematics learning. In addition, it is recommended that further researchers apply guided inquiry learning in other mathematical topics.

ACKNOWLEDGMENT

My Deepest Thanks goes to the Directorate of Research and Community Service (DRPM) Ristekdikti for the assistance provided in post-doctoral research grants with contract number 125/G164/U.LPPM/K/B.07/V/2019.

REFERENCES

Chiu, M. M., & Kuo, S.W. (2010). From metacognition to social metacognition: Similarities, differences, and learning. *Journal of Education Research*, *3*(4), 321-338.

Biryukov, P. (2014). Metacognitive aspects of solving combinatorics problems. *Journal Mathematic Teaching and Learning*, 25(1), 1-19.

Dorr, L., & Perels, F. (2019). Improving metacognitive abilities as an important prerequisite for self-regulated learning in preschool children. *International Electronic Journal of Elementary Education*, 11(5), 449-459. doi: 10.26822/iejee.2019553341.

Elbers, E. D. (2003). Classroom interaction as reflection: Learning and teaching mathematics in a community of inquiry. *Educational Studies in Mathematics*, 54(2), 77-99. doi: 10.1023/B:EDUC.0000005211.95182.90.

Ellwood, R., & Abrams, E. (2018). Student's social interaction in inquiry-based science education: How experiences of flow can increase motivation and achievement. *Cultural Studies of Science Education*, *13*(2), 395–427. doi: 10.1007/s11422-016-9769-x.

Ergul, R., Simsekli, Y., Calis, S., Ozdilek, Z., Gocmencelebi, S., & Sanli, M. (2011). The effects of inquiry-based science teaching on elementary school students' science process skills and science attitudes. *Bulgarian Journal of Science and Education Policy*, *5*(1), 48–68.

Flavell, J. H., Miller, P. H., & Miller, S. A. (2002). *Cognitive development*. New Jersey: Prentice Hall.

Gough, D. (1991). *Thinking about thinking*. Alexandria, VA: National Association of Elementary School Principals.

Hastuti, I. D., Nusantara, T., Subanji., & Susanto, H. (2016). Constructive metacognitive activity shift in mathematical problem solving. *Educational Research and Reviews*, *11*(8), 656-667. doi: 10.5897/ERR2016.2731.

Hastuti, I. D., & Haifaturrahmah. (2018). Analisis Kemampuan Metakognisi Mahasiswa PGSD Dalam Menyelesaikan Masalah Matematika. *Jurnal Pendidik Indonesia*, 1(2), 103-110.

Hastuti, I. D & Sutarto. (2018). *Bahan Manipualtif Dalam Pembelajaran Matematika* SD. Mataram: LPP Mandala ===

Hayes, M.T. (2002). Elementary pre-service teachers' struggles to define inquiry based science teaching. *Journal of Science Teacher Education*, *13*(2), 147-165. doi: 10.1023/A:1015169731478.

Hurme, T. R., Marenluoto, K., & Jarvela, S. (2009). Socially shared metacognition of pre-service primary teachers in a computer-supported mathematics course and their feelings of task difficulty: A case study. *Educational Research and Evaluation*, *15*(5), 503-524. https://doi.org/10.1080/13803610903444659.

Kim, Y. R., Park, M. S., Moore, T. J., & Varma, S. (2013). Multiple levels of metacognition and their elicitation through complex problem-solving tasks. *Journal of Mathematical Behavior*, *32*(2), 377-396. https://doi.org/10.1016/j.jmathb.2013.04.002.

King, F. J, Goodson, L., & Rohani, F. (1993). *Higher order thinking skills. Assessment & evaluation educational services program.* New York: The Educational Services Program.

Kuzle, A. (2013). Patterns of metacognitive behavior during mathematics problemsolving in a dynamic geometry environment. *International Electronic Journal of Mathematics Education*, 8(1), 20-40.

Kuhlthau, C. C. (2010). Guided inquiry: School libraries in the 21st century. *School Libraries Worldwide*, 16(1), 1-11.

Margunayasa, I. G., Dantes, N., Marhaeni, A. A. I. N., & Suastra, I. W. (2019). The effect of guided inquiry learning and cognitive style on science learning achievement. *International Journal of Instruction*, *12* (1), 737-750. doi: 10.29333/iji.2019.12147a.

Towers, J. (2010). Learning to teach mathematics through inquiry: a focus on the relationship between describing and enacting inquiry-oriented teaching. *Journal of Mathematics Teacher Education*, *13*(3), 243-263. doi: 10.1007/s10857-009-9137-9.

Prayitno, B. A. (2011). Pengembangan perangkat pembelajaran IPA Biologi SMP berbasis inkuiri terbimbing dipadu kooperatif STAD serta pengaruhnya terhadap kemampuan berpikir tingkat tinggi, metakognisi, dan keterampilan proses sains pada siswa berkemampuan akademik atas dan bawah. Universitas Negeri Malang.

Prayogi, S., Yuanita, L., & Wasis. (2018). Critical inquiry based learning: A model of learning to promote critical thinking among prospective teachers of physic. *Turkish Science Education*, *15*(1), 43-56. doi: 10.12973/tused.10220a.

Rahmat, I., & Chanunan, S. (2018). Open inquiry in facilitating metacognitive skills on high school biology learning: An inquiry on low and high academic ability. *International Journal of Instruction*, *11*(4), 593-606. doi: 10.12973/iji.2018.11437a.

Rooney, C. (2012). How am I using inquiry-based learning to improve my practice and to encourage higher order thinking among my students of mathematics. *Educational Journal of Living Theories*, 5(2), 99-127.

Seraphin, K. D., Philippoff, J., Kaupp, L., & Vallin, L.M. (2012). Metacognition as means to increase the effectiveness of inquiry-based science education. *Science Education International*, 23(4), 366-382

Suratno, T. (2009). Lesson study in Indonesia: the case of Indonesia university of education. Paper presented at the World Association of Lesson Studies International Conference, Hong Kong Institute of Education, Hong Kong. doi: 10.1108/20468251211256410.

Sousa, D. A. (2008). *How the brain learns mathematics*. Thousand Oaks, CA: Corwin Press.

Suastra, I W. (2017). Pembelajaran Sains Terkini: Mendekatkan Siswa dengan Lingkungan Alamiah dan Sosial Budaya Singaraja. Universitas Pendidikan Ganesha.

Tarrant, P., & Holt, D. (2016). *Metacognition in the primary classroom*. Abingdon: New York

Thaiposri P., & Wannapiroon, P. (2015). Enhancing students' critical thinking skills through teaching and learning by inquiry-based learning activities using social network and cloud computing. *Procedia Social and Behavioral Sciences*, *17*(4), 2137-2144. doi: 10.1016/j.sbspro.2015.02.013.

Wismath, S., Orr, D., & Good, B. (2014). Metacognition: Student reflections on problem solving. *Journal on Excellence in College Teaching*, 25(2), 69-90.

Van der Stel, M., & Veenman, M. V. J. (2014). Metacognitive skills and intellectual ability of young adolescents: A longitudinal study from a developmental perspective. *European Journal of Psychology of Education*, 29(1), 117-137. https://doi.org/10.1007/s10212-013-0190-5.

Winne, P., & Hadwin, A. (2008). The weave of motivation and self-regulated learning. In D. H. Schunk, & B. J. Zimmerman (Eds.), *Motivation and self-regulated learning: Theory, research, and applications* (pp. 297–314). Mahwah, NJ: Erlbaum.

Zohar, A., Degani, A., & Vaaknin, E. (2001). Teachers' beliefs about low-achieving students and higher order thinking. *Teaching and Teacher Education*, *17*(4), 469-485. doi: 10.1016/S0742-051X(01)00007-5.

BN YARIAH MATANgal/Date:

Formulir Kiriman Uang

Remittance Application

IBOC - Maintenance (S10)


				CALCULATION CONTRACTOR
Penerima / Beneficiary Penduduk/ Bukan Penduduk/ 7045: Date Non Resident 10/07	Jenis Pengiriman/ : Type of Transfer Z 2020 LLG / RTGS		TNNR	TPIS
Nama / Name: Abmed Act Alamat / Address: Saw Fuzuh Cod. No 22/B 26040 Sender's Reference: Turkoy Telepon / Shontin 00000820	Sumber Dana/Source of Fund : Tunai / Cash Cek / Debit Rek. / Debit Acc. No	BG No.	1.39	
Kolanding Operation Negara:/ Country: Turkey	Mata Uang / Currency : DIDR) 🛛	
Bana Renerina t Beneficiance Bank / Interbank Settled Amour	Jumlah Dana yang dikirim / Amoun	t Transfer :		
Kota / Chy 2007100HF600 Regara / Country: Turkey	Jumlah / Amount	Kurs / Rate	Nilai / Total A	mount
No: BER: (Accondition 000998501089) 561	600 C FIF	and and makes		
TBU INTAN DAT HASTUTI				
MATARAM Nama I Name: Iptop., Dui. Hashiti	Terbilang / Amount in Words	<u>z †1 Þ</u>		
Alarbat AA dehiss I DJAXXX UIT KOt & Malaram ASII Q II				
Telepont Phone Tithe Induction Indone Sta STD: ONEN FINANSBANK Indone Sta Kota / City	Biaya/Charge	Valas/Amount in Foreign Exchange		Nilai/ al Amount
Katarangan Bembayaran / Details of Payment :	Komisi / Commission Pengiriman / Handling	· 22 (FH	15 119 24	15.466
Benet Aniary Customer E	Bank Koresponden / Correspondent Bank Jumlah Biaya / Amount Charge :	AK BNI SL		KID ALL
		Br P		e neu
Bis dan Bank Koresponden dibebankan ke rekening / Correspondent bank charges are for account of : 20040 Penenima/Beneficiary INTEL Pengirim/Remitter Sharing Remittance Information: 170:2469//INTAN DAI HASTUTT	Pejabat Bank / Bank Officer	A DIV yang tarc Formulir ir Syarialterns and tantor CABAN MATARAM	atujui sepenuhnya syai antum pada halaman a unconditionally acc anditions on the reverse and a symptotic system and a system antipication of the system and a system antipication of the system antipication of th	belakang cept all the e form.
Sabijka ada cetakan data computer atau tanda tangan yang berwenang / The application form will be valid if Transaksi oleh penduduk di atas Ro. 100 juna wajib mengini form Rot N (KVG) / T	there is a computerized validation or the outhorized signa	ature		
 Transaksi oleh penduduk di atas Rp. 100 jura wajib mengisi form P2MN (KYC) / Transaction by resident amon	unting over Rp. 100 million must fill in the P2MN (KYC) for ion by non-resident amounting over US\$ 10,000 or its eq	m. uivalent must fill in the LLD1Forn		

Lembar 1: Bank. Lembar 2: Bank Lembar 3: Nasabah

PT. BANK NEGARA INDONESIA (Persero), Ibk. CABANG : SYARIAH MATARAM

IBOC - Maintenance (S10)

Teller ID : 70453 Date : 10/07/2020 Time : 13:52:22 Sender's Reference: :20:S10MTR00000820 Bank Operation Code: :23B:CRED Value Date/Currency/Interbank Settled Amount: :32A:200710CHF600. Ordering Customer: :50K:/000000596677039 IBU INTAN LWI HASTUTI PERUM ELIT KOTA ASRI QII MATARAM Ordering Institution: : 52A : BNINIDJAXXX Account With Institution: : 57D: ONB FINANSBANK SAIR FUZULI COD NO22/B 26040 ESKISEHIR TURKEY TURKEY Beneficiary Customer: :59:/TR12001100000000920995 ABMED ART SAIR FUZULLI COD NO22/B 26040 ESKISEHIR TURKEY Remittance Information: :70:2469//INTAN DWI HASTUTI THERDITINGCHARGE Details Of Charges:



SBNI

Syariah

71A: OUT

Dipindai dengan CamScanner